

ISO 1043

HOSTAFORM® C 9021 GV3/30

HOSTAFORM®

Chemical abbreviation according to ISO 1043-1: POM Molding compound ISO 29988- POM-K, M-GNR, 02-002, GB30 POM copolymer Injection molding type, reinforced with ca. 30 % glass spheres; high resistance to thermal and oxidative degradation. UL-registration in natural and a thickness more than 0.81 mm, in black and a thickness more than 1.0 mm as UL94 HB, temperature index UL 746 B for a thickness of 1.57 mm, electrical 105 °C, mechanical 95 °C (tensile impact) and 100 °C (tensile). Burning rate ISO 3795 and FMVSS 302 < 100 mm/min for a thickness more than 1 mm. Ranges of applications: For low-warpage and dimensionally stable molded parts with higher rigidity and hardness. FMVSS = Federal Motor Vehicle Safety Standard (USA) UL = Underwriters Laboratories (USA)

Product information

Resin Identification

Part Marking Code	>POM<	ISO 11469
Rheological properties		
Melt volume-flow rate	7.5 cm ³ /10min	ISO 1133
Temperature	190 °C	
Load	2.16 kg	
Moulding shrinkage, parallel	1.7 ^[1] %	ISO 294-4, 2577
Moulding shrinkage, normal	1.4 ^[1] %	ISO 294-4, 2577
[1]: @ 195°C		
Typical machanical properties		

POM

Typical mechanical properties

Tensile modulus	3900	MPa	ISO 527-1/-2
Tensile stress at yield, 50mm/min	38	MPa	ISO 527-1/-2
Tensile strain at yield, 50mm/min	6	%	ISO 527-1/-2
Nominal strain at break	12	%	ISO 527-1/-2
Flexural modulus	3500	MPa	ISO 178
Compressive stress at 1% strain	30	MPa	ISO 604
Tensile creep modulus, 1h	3300	MPa	ISO 899-1
Tensile creep modulus, 1000h	2100	MPa	ISO 899-1
Charpy impact strength, 23°C	40	kJ/m ²	ISO 179/1eU
Charpy impact strength, -30°C	40	kJ/m ²	ISO 179/1eU
Charpy notched impact strength, 23°C	3	kJ/m ²	ISO 179/1eA
Charpy notched impact strength, -30°C	3	kJ/m ²	ISO 179/1eA
Ball indentation hardness, H 358/30	167	MPa	ISO 2039-1
Poisson's ratio	0.36 ^[C]		
[C]: Calculated			

Thermal properties

· · ·		
Melting temperature, 10°C/min	166 °C	ISO 11357-1/-3
Temperature of deflection under load, 1.8 MPa	112 °C	ISO 75-1/-2
Coefficient of linear thermal expansion	90 E-6/K	ISO 11359-1/-2
(CLTE), parallel		
Coefficient of linear thermal expansion (CLTE),	90 E-6/K	ISO 11359-1/-2
normal		
Thermal conductivity of melt	0.225 W/(m K)	ISO 22007-2
Effective thermal diffusivity, flow	$7.3E-8 \text{ m}^2/\text{s}$	ISO 22007-4
Specific heat capacity of melt	1780 J/(kg K)	ISO 22007-4

Printed: 2025-03-24 Page: 1 of 7



HOSTAFORM®

Flammability

Burning Behav. at 1.5mm nom. thickn.	HB class	IEC 60695-11-10
Thickness tested	1.6 mm	IEC 60695-11-10
Burning Behav. at thickness h	HB class	IEC 60695-11-10
Thickness tested	0.81 mm	IEC 60695-11-10
UL recognition	yes	UL 94

Electrical properties

Relative permittivity, 100Hz	5		IEC 62631-2-1
Relative permittivity, 1MHz	4.5		IEC 62631-2-1
Dissipation factor, 100Hz	300	E-4	IEC 62631-2-1
Dissipation factor, 1MHz	80	E-4	IEC 62631-2-1
Volume resistivity	1E12	Ohm.m	IEC 62631-3-1
Surface resistivity	1E14	Ohm	IEC 62631-3-2
Electric strength	40	kV/mm	IEC 60243-1
Comparative tracking index	600		IEC 60112

Physical/Other properties

Humidity absorption, 2mm	0.12 %	Sim. to ISO 62
Water absorption, 2mm	0.9 %	Sim. to ISO 62
Density	1590 kg/m ³	ISO 1183

Injection

Drying Recommended	no
Drying Temperature	100 °C
Drying Time, Dehumidified Dryer	3-4 h
Processing Moisture Content	≤0.2 %
Melt Temperature Optimum	200 °C
Min. melt temperature	190 °C
Max. melt temperature	210 °C
Screw tangential speed	≤0.3 m/s
Mold Temperature Optimum	100 °C
Min. mould temperature	80 °C
Max. mould temperature	120 °C
Hold pressure range	60 - 120 MPa
Back pressure	2 MPa
Ejection temperature	140 °C

Characteristics

Processing Injection Moulding

Delivery form Pellets

Additives Release agent Special characteristics Low Warpage

Printed: 2025-03-24 Page: 2 of 7



HOSTAFORM®

Additional information

Injection molding

Preprocessing

General drying is not necessary due to low moisture absorption of the resin.

In case of bad storage conditions (water contact or condensed water) the use of a recirculating air dryer (100 to 120 °C / max. 40 mm layer / 3 to 6 hours) is recommended.

Max. Water content 0,2 %

Processing

Standard injection moulding machines with three phase (15 to 25 D) plasticating screws will fit.

Postprocessing

Conditioning e.g. moisturizing is not necessary.

Processing Notes

Pre-Drying

Drying is not normally required. If material has come in contact with moisture through improper storage or handling or through regrind use, drying may be necessary to prevent splay and odor problems.

Storage

The product can then be stored in standard conditions until processed.

Automotive

OEM STANDARD ADDITIONAL INFORMATION

BMW GS93016

Bosch N28 BN22-X015 Natural

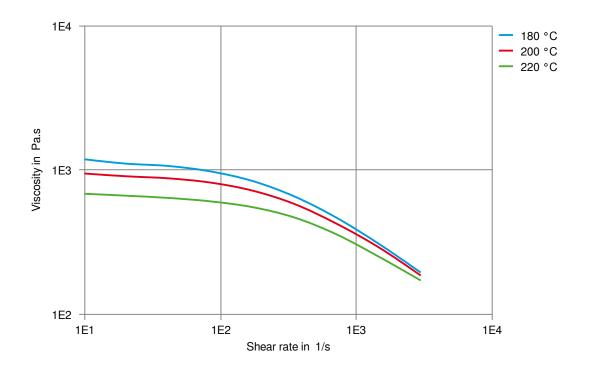
Continental TST N 055 54.16

Printed: 2025-03-24 Page: 3 of 7



HOSTAFORM®

Viscosity-shear rate

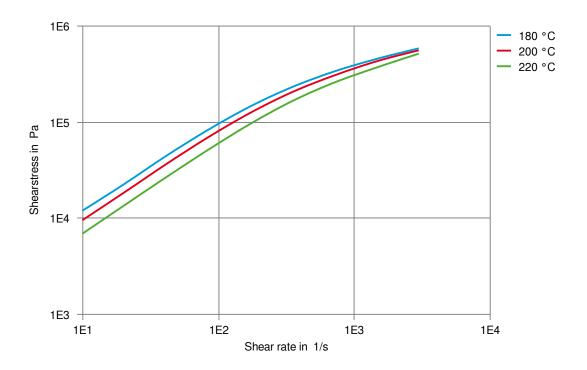


Printed: 2025-03-24 Page: 4 of 7



HOSTAFORM®

Shearstress-shear rate

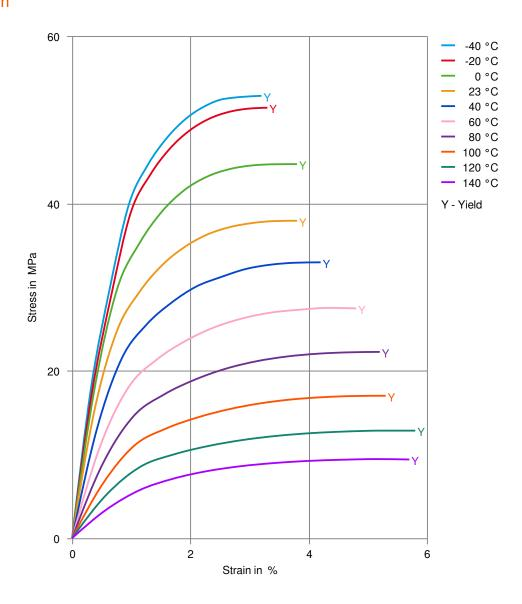


Printed: 2025-03-24 Page: 5 of 7



HOSTAFORM®

Stress-strain

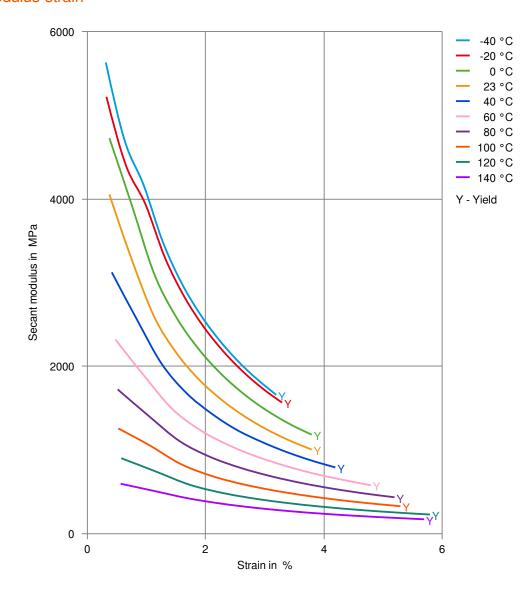


Printed: 2025-03-24 Page: 6 of 7



HOSTAFORM®

Secant modulus-strain



Printed: 2025-03-24 Page: 7 of 7

Revised: 2024-07-16 Source: Celanese Materials Database

NOTICE TO USERS: Values shown are based on testing of laboratory test specimens and represent data that fall within the standard range of properties for natural material. These values alone do not represent a sufficient basis for any part design and are not intended for use in establishing maximum, minimum, or ranges of values for specification purposes. Colourants or other additives may cause significant variations in data values. Properties of moulded parts can be influenced by a wide variety of factors including, but not limited to, material selection, additives, part design, processing conditions and environmental exposure. Other than those products expressly identified as medical grade (including by MT® product designation or otherwise), Celanese's products are not intended for use in medical or dental implants. Regardless of any such product designation, any determination of the suitability of a particular material and part design for any use contemplated by the users and the manner of such use is the sole responsibility of the users, who must assure themselves that the material as subsequently processed meets the needs of their particular product or use. To the best of our knowledge, the information contained in this publication is accurate; however, we do not assume any liability whatsoever for the accuracy and completeness of such information. The information contained in this publication should not be construed as a promise or guarantee of specific properties of our products. It is the sole responsibility of the users to investigate whether any existing patents are infringed by the use of the materials mentioned in this publication. Moreover, there is a need to reduce human exposure to many materials to the lowest practical limits in view of possible adverse effects. To the extent that any hazards may have been mentioned in this publication, we neither suggest nor guarantee that such hazards are the only ones that exist. We recommend that persons intending to rely on any recommendation or to use any e

© 2025 Celanese or its affiliates. All rights reserved. Celanese®, registered C-ball design and all other trademarks identified herein with ®, TM, SM, unless otherwise noted, are trademarks of Celanese or its affiliates. Fortron is a registered trademark of Fortron Industries LLC. KEPITAL is a registered trademark of Korea Engineering Plastics Company, Ltd.